Estd. 1913




Government of Maharashtra's

# Sydenham College of Commerce & Economics

Internal Quality Assurance Cell (IQAC)

Annual Quality Assurance Report (AQAR 2007-08)



Submitted to National Assessment and Accreditation Council (NAAC)

# The Annual Quality Assurance Report (AQAR) of the IQAC

All NAAC accredited institutions will submit an annual self-reviewed progress report to NAAC, through its IQAC. The report is to detail the tangible results achieved in key areas, specifically identified by the institutional IQAC at the beginning of the academic year. The AQAR will detail the results of the perspective plan worked out by the IQAC. (Note: The AQAR period would be the Academic Year. For example, July 1, 2012 to June 30, 2013)

### Part – A

AQAR for the year (for example 2	013-14)	2007-08	
I. Details of the Institution			
1.1 Name of the Institution	Sydenh	am College of Commerce & Economics	
1.2 Address Line 1		'B' Road	
Address Line 2	Churchgate		
City/Town		Mumbai	
State		Maharashtra	
Pin Code		400 020	
Institution e-mail address		sydenhamiqac@gmail.com	
Contact Nos.		022-2288211 / 022-22042897	
Name of the Head of the Institution	1:	Dr. Annasaheb Khemnar	

Te	l. No. with	n STD Code:		022-22871452					
Mobile: 9850924991									
Nam	ne of the IO	QAC Co-ordin	nator:	Dr. Rites	sh Kumar Singh	al			
Mob	oile:			986	9109674				
IQAC e-mail address:					sydenhamic	qac@gmail.com			
	NAAC Ex (For Exai This EC r	rack ID (For OR eccutive Com mple EC/32/A no. is available estitution's Ac	<b>mittee No.</b> &A/143 da e in the rig	& Date: ated 3-5-200 ht corner- l	04.				
1.5	Website a	address:			www.	sydenham.ac.in			
1.6		eb-link of thation Details	ne AQAR:						
	Sl. No.	Cycle	Grade	CGPA	Year of Accreditation	Validity Period			
	1	1 <sup>st</sup> Cycle	Α		2004	2009			
	2	2 <sup>nd</sup> Cycle							
	3	3 <sup>rd</sup> Cycle							
	4	4 <sup>th</sup> Cycle							
171	Data of Ea	tablishment o	f IOAC :	DD/MM	VVVV	10/07/2014			

DD/MM/YYYY

1.7 Date of Establishment of IQAC:

Accreditation by NAAC ((for example AQAR 2010-11 submitted to NAAC on 12-10-2011) i. AQAR 2004 – 05 (31 / 10 / 2015) ii. AQAR 2005 – 06 (31 / 10 / 2015) iii. AQAR 2006 – 07 (05 / 11 / 2015) iv. AQAR (DD/MM/YYYY) 1.9 Institutional Status Private NA University State Deemed Central NA NA NA Affiliated College Yes No Constituent College Yes No Autonomous college of UGC Yes No Regulatory Agency approved Institution Yes No (eg. AICTE, BCI, MCI, PCI, NCI) Type of Institution Women Co-education Men Urban Rural Tribal **Financial Status** Grant-in-aid UGC 2(f) UGC 12B Grant-in-aid + Self Financing Totally Self-financing 1.10 Type of Faculty/Programme PEI (Phys Edu) Arts Science Commerce Law TEI (Edu) Engineering Health Science Management Others (Specify) University of Mumbai, Mumbai 1.11 Name of the Affiliating University (for the Colleges)

1.8 Details of the previous year's AQAR submitted to NAAC after the latest Assessment and

1.12 Special status conferred by Central/ State C	Government UGC/C	CSIR/DST/DBT/ICMI	R etc
Autonomy by State/Central Govt. / Uni	iversity No		
University with Potential for Excellence	ee No	UGC-CPE	No
DST Star Scheme	No	UGC-CE	No
UGC-Special Assistance Programme	No	DST-FIST	No
UGC-Innovative PG programmes	No	Any other (Specify)	No
UGC-COP Programmes	No		
2. IQAC Composition and Activ	<u>vities</u>		
2.1 No. of Teachers	NA		
2.2 No. of Administrative/Technical staff	NA		
2.3 No. of students	NA		
2.4 No. of Management representatives	NA		
2.5 No. of Alumni	NA		
2. 6 No. of any other stakeholder and community representatives	NA		
2.7 No. of Employers/ Industrialists	NA		
2.8 No. of other External Experts	NA		
2.9 Total No. of members	NA		
2.10 No. of IQAC meetings held	NA		
2.11 No. of meetings with various stakeholders:	No. NA	Faculty	
Non-Teaching Staff Students	Alumni	Others	

2.12 Has IQAC received any funding from UGC during the year? Yes No
If yes, mention the amount
2.13 Seminars and Conferences (only quality related)
(i) No. of Seminars/Conferences/ Workshops/Symposia organized by the IQAC
Total Nos International National State Institution Level
(ii) Themes
2.14 Significant Activities and contributions made by IQAC
2.15 Plan of Action by IQAC/Outcome
The plan of action chalked out by the IQAC in the beginning of the year towards quality
enhancement and the outcome achieved by the end of the year *
emaneement and the outcome temeved by the end of the year
Plan of Action Achievements
* Please refer the Academic Calendar of the year as Annexure i.
2.16 Whether the AQAR was placed in statutory body  Yes  No
Management Syndicate Any other body
Provide the details of the action taken

### Part - B

### Criterion - I

# **I. Curricular Aspects**

1.1 Details about Academic Programmes

Level of the Programme	Number of existing Programmes	Number of programmes added during the year	Number of self-financing programmes	Number of value added / Career Oriented programmes
PhD	-	-	-	-
PG	01	-	-	-
UG	01	-	02	-
PG Diploma	-	-	-	-
Advanced Diploma	-	-	-	01
Diploma	-	-	-	01
Certificate	-	-	-	02
Others	-	-	-	03
Total				
Interdisciplinary	-	-	-	-
Innovative	-	-	-	-

- 1.2 (i) Flexibility of the Curriculum: Core/Elective option / Open options
  - (ii) Pattern of programmes:

Pattern	Number of programmes
Semester	02
Trimester	-
Annual	02

1.3 Feedback from stakeholders*	Alumni	Donanta	Employees	Students	1
(On all aspects)	Alullilli	Parents	Employers	Students	
Mode of feedback :	Online	Manual	Co-operating so	chools (for PEI)	
*Please provide an analysis of the fed	edback in the	Annexure ii			

1.4 Whether there is any revision/update of regulation or syllabi, if yes, mention their salient aspects.

As an affiliated college, we implement all revisions in syllabus carried out by University of Mumbai from time to time.

1.5 A	Any new	Department/	Centre	introduced	during	the year	ar. If yes	, give	details.
-------	---------	-------------	--------	------------	--------	----------	------------	--------	----------

No			

### Criterion - II

### 2. Teaching, Learning and Evaluation

2.1 Total No. of permanent faculty

Total	Asst. Professors	Associate Professors	Professors	Others
26	12	03	00	11

2.2 No. of permanent faculty with Ph.D.

2.3 No. of Faculty Positions Recruited (R) and Vacant (V) during the year

Asst.		Associa	ite	Profes	sors	Others	}	Total	
Profes	sors	Profess	ors						
R	V	R	V	R	V	R	V	R	V
12	02	03	00	00	01	11	08	26	11

2.4 No. of Guest and Visiting faculty and Temporary faculty

00   61   01		00	61	01
--------------	--	----	----	----

### 2.5 Faculty participation in conferences and symposia:

No. of Faculty	International level	National level	State level
Attended	01	02	-
Presented papers	01	02	-
Resource Persons	-	01	-

- 2.6 Innovative processes adopted by the institution in Teaching and Learning:
  - o Invited Entrepreneurs from Industry to address the students.
  - o Arrange Industrial Visit to give practical knowledge to students.
- 2.7 Total No. of actual teaching days

181 days

during this academic year

2.8 Examination/ Evaluation Reforms initiated by the Institution (for example: Open Book Examination, Bar Coding, Double Valuation, Photocopy, Online Multiple Choice Questions)

Masking, Coding, Double Valuation, Photocopy, Revaluation

2.9 No. of faculty members involved in curriculum restructuring/revision/syllabus development as member of Board of Study/Faculty/Curriculum Development workshop

2.10 Average percentage of attendance of students

90.86

2.11 Course/Programme wise distribution of pass percentage:

Title of the	Total no. of students		Γ	Division		
Programme	appeared	Distinction %	I %	II %	Pass	Pass %
	11				Class %	
M.Com.	138	-	34.05	36.23	5.08	75.36
B. Com	608	-	56.57	27.79	2.30	86.66
BBI	58	-	79.31	0	18.97	98.28
BMS	51	-	31.37	50.98	3.92	86.27

- 2.12 How does IQAC Contribute/Monitor/Evaluate the Teaching & Learning processes: IQAC was constituted in 2014.
- 2.13 Initiatives undertaken towards faculty development

Faculty / Staff Development Programmes	Number of faculty benefitted
Refresher courses	04
UGC – Faculty Improvement Programme	-
HRD programmes	-
Orientation programmes	02
Faculty exchange programme	-
Staff training conducted by the university	-
Staff training conducted by other institutions	-
Summer / Winter schools, Workshops, etc.	-
Others	-

### 2.14 Details of Administrative and Technical staff

Category	Number of Permanent Employees	Number of Vacant Positions	Number of permanent positions filled during the Year	Number of positions filled temporarily
Administrative Staff	29	05	-	-
Technical Staff	02	-	-	-

### **Criterion – III**

# 3. Research, Consultancy and Extension

3.1	Initiatives of the IQAC in Sensitizing/Promoting Research Climate in the insti	tution
	NA	

### 3.2 Details regarding major projects Nil

	Completed	Ongoing	Sanctioned	Submitted
Number	-	-	-	-
Outlay in Rs. Lakhs	-	-	-	-

### 3.3 Details regarding minor projects NII

	Completed	Ongoing	Sanctioned	Submitted
Number	-	-	-	-
Outlay in Rs. Lakhs	-	-	-	-

### 3.4 Details on research publications

	International	National	Others
Peer Review Journals	-	-	-
Non-Peer Review Journals	-	-	-
e-Journals	-	-	-
Conference proceedings	-	01	-

3.5	Details	on In	npact f	factor o	f pu	blicat	ions:

Danas		<b>A</b>		la de de su		Nes : CODUC	
Range	ı	Average	-	h-ındex	-	Nos. in SCOPUS	-

3.6 Research funds sanctioned and received from various funding agencies, industry and other organisations

Nature of the Project	Duration Year	Name of the funding Agency	Total grant sanctioned	Received
Major projects	-	-	-	-
Minor Projects	-	-	-	-
Interdisciplinary Projects	-	-	-	-
Industry sponsored	-	-	-	-
Projects sponsored by the University/ College	-	-	-	-
Students research projects (other than compulsory by the University)	-	-	-	-
Any other(Specify)	-	-	-	-
Total	-	-	-	-

3.7 No. of books published	i) With IS	BN No.	Cha	apters in	Edited Books	-	
3.8 No. of University Department	,	nt ISBN No					
UGC- DPE	SAP NA NA	CAS NA		T-FIST 3T Scher	ne/funds N		
3.9 For colleges  Autonomy _ CPE _ DBT Star Scheme _ INSPIRE _ CE _ Any Other (specify) _							
3.10 Revenue generated through	consultancy	Nil					
3.11 No. of conferences	Level	International	National	State	University	College	
organized by the Institution	Number	Nil	Nil	Nil	Nil	Nil	
organized by the institution	Sponsoring agencies	-	-	-	-	-	
3.12 No. of faculty served as expe	erts, chairpersor	ns or resource p	ersons	01			
3.13 No. of collaborations	Internatio	nal _ Na	tional _		Any other	-	
3.14 No. of linkages created during	ng this year	-			_		
3.15 Total budget for research for	current year in	lakhs:					
From Funding agency _	From 1	Management of	University	/College	-		
Total -							
3.16 No. of patents received this	year						
Type of Patent	Number						
National Applied	Nil						
Applied	Nil Nil						
International Granted	Nil						
Applied	Nil						
Commercialised Granted	Nil						

		search awards/ stitute in the ye		s rece	eived by facul	lty and	research f	Fellows	
		International	National	Stata	University	Diet	Callaga	1	
	Total	-	- National	State -	University -	Dist -	College -		
wh and	o are Ph student	culty from the In. D. Guides as registered und	der them	[ om the ]	Nil - Institution	[	-		
3.20 N	o. of Re	esearch scholars	s receiving	the Fell	lowships (Ne	wly en	rolled + ex	xisting ones)	
	J	RF -	SRF	-	Project Fe	llows	-	Any other	-
3.21 N	o. of stu	idents Participa	ted in NSS	events	:				
					Universit	y level	31	State level	Nil
					National	level	Nil	International le	evel Nil
3.22 N	o. of st	udents participa	ated in NCO	C event	s:				
					Universi	ty leve	I NA	State level	NA
					National	level	NA	International 1	evel NA
3.23 N	o. of A	wards won in N	NSS:						
					Universit	y level	Nil	State level	Nil
2.24.N		1	ICC		National	level	Nil	International le	evel Nil
5.24 N	o. of A	wards won in N	NCC:		Universit	y level	NA	State level	NA
					National	level	NA	International le	evel
3.25 N	o. of Ex	tension activiti	es organize	ed					

College forum

NSS

Nil

26

Any other

Nil

University forum

NCC

Nil

Nil

# 3.26 Major Activities during the year in the sphere of extension activities and Institutional Social Responsibility

- ❖ Blood Donation Drive
- Tree plantation
- Distribution of Stationary and cloths
- Work with orphanage
- Ek Koshish: Cultural event for disabled & orphan children.
- Celebrated Gandhi Jayanti
- 10 days residential NSS Camp

# **Criterion – IV**

# 4. Infrastructure and Learning Resources

### 4.1 Details of increase in infrastructure facilities:

Facilities	Existing	Newly created	Source of Fund	Total
Campus area	51250sq.ft	-	Governm	-
	building		ent Funded	
	26100sq.ft		Funded	
	garden &			
	surrounding			
	area			
Class rooms	21	-	Govt. Of	21
			Maharas	
			htra	
Laboratories	02	-	-	02
Seminar Halls	-	-	-	-
No. of important equipments	78	1. 01 Web	PLA	
purchased (0 lakhs) during the current year.		Cam Rs.		
canoni year.		1248/-		
		2. 01 Adobe	PLA	
		Acrobat Rs.		
		25,480/-		
		3. 01 Server	(PLA)	
		Rs. 42,796/-		
		4. 02	(PLA)	
		Operating		
		System Rs.		
		88,187/-		
		5. 01 Scanner	District	

			Rs. 2	600/-	Planning	
		6.	03	Printer	&	
			Rs. 5	9,064/-	Develop	
		7.	10	Mother	ment	
			Board	d Rs.	Council	
			3,87,	400/-	(DPDC)	
		8.	02	Air	PLA	
			Cond	litioner		
			Rs. 7	4,990/-		
Value of the equipment purchased	21,10,705/-	6,8	1,765/-	-		
during the year (Rs. in Lakhs)						
Others	-	-			-	-

### 4.2 Computerization of administration and library

Office	06	Office Routine Work
Library	03	Library Routine Work

### 4.3 Library services:

Particulars	Existing <sup>1</sup>		Newly added		Total	
	No.	Value	No.	Value	No.	Value
Text Books	1418	1,53,666/-	397	37,386/-	1815	1,91,052/-
Reference Books	5482	15,85,530/-	490	2,39,290/-	5972	18,24,820/-
e-Books	-	-	-	-	-	-
Journals	50	122327/-	2	18615/-	52	140942/-
e-Journals	-	-	-	-	-	
Digital Database		-	-	-	-	-
CD & Video	-	-	-	-	-	
Others (specify)		-	-	-	-	-

<sup>&</sup>lt;sup>1</sup> From year 1987 onwards

4.4 Technology up gradation (overall)

	Total Computers	Computer Labs	Internet	Browsing Centres	Computer Centres ( Laptop)	Office Prnters & Fax, Scanne	Departments Project or	Others Librar y ( Cabin et )
Existing	36	04	04	02	04	12	03	08
Added	10	02	03	-	-	04	02	-
Total	46	06	07	02	04	16	05	08

4.5 Computer, Internet access, training to teachers and students and any other programme for technology up gradation (Networking, e-Governance etc.)

For Teachers: MSCIT Computer Training Programme

For Non Teaching: MSCIT Computer Training Programme

Internet Centre in Computer Lab


4.6 Amount spent on maintenance in lakhs:

i) ICT	Rs. 69,908/-
ii) Campus Infrastructure and facilities	Maintained by Public Works Department, Govt. Of Maharashtra
iii) Equipments	Maintained by Public Works Department, Govt. Of Maharashtra
iv) Others	
Total:	Rs. 69,908/-

### Criterion - V

# 5. Student Support and Progression

5 1	Contribution	of IOAC	ີ in enhancir	o awareness	about S	Student Si	innort Ser	vices
J.1	Common	ULIQA(		ig awaithess	about S	ວເພດຕາເ ວເ	որիու թեւ	VICES



5.2 Efforts made by the institution for tracking the progression

After the result is declared, the students are encouraged to contact the concerned subject teacher and give a brief summary of their progression to the next year and the academic difficulties which the students have faced in the previous academic year.

5.3 (a) Total Number of students

,	UG	PG	Ph. D.	Others
2	2096	412	-	-

(b) No. of students outside the state

90

(c) No. of international students

03

Men

No	%	
02	67	

Women

No	%
01	33

Last Year					This Year						
General	SC	ST	OBC	Physically Challenged	Total	General	SC	ST	OBC	Physically Challenged	Total
1980	210	03	247	00	2440	1836	290	80	374	-	2508

8.80

Demand ratio 3.16

Dropout %

5.4 Details of student support mechanism for coaching for competitive examinations (If any)

Sydenham College organizes oral coaching classes for Chartered Accountancy, The Institute of Company Secretaries of India & Institute of Cost Accountants of India. The department of Commerce had organised a guidance lecture on UPSC (prelims exam).

No. of students beneficiaries 100

5.5 No. of students qualified in these examinations

NET	-	SET/SLET	02	GATE	-	CAT	04
IAS/IPS etc	-	State PSC	11	UPSC	07	Others	03

- 5.6 Details of student counselling and career guidance
  - ❖ Before the commencement of admission of S.Y.B.Com & T.Y.B.Com the teaching faculty conducts counselling session for choosing the optional subjects and groups. Students who pass T.Y.B.Com & M.Com II Exam are given career guidance by holding special counselling session in the month of April.
  - ❖ The Sydenham college BMS department had organised a Career Fair for the entire college which had 15 stalls from universities, both Indian as well as international; such as Boston University, University of Australia, University from New Zealand, Auckland.

No. of students benefitted

1000

### 5.7 Details of campus placement

	Off Campus		
Number of Organizations Visited	Number of Students Participated	Number of Students Placed	Number of Students Placed
6	110	18	120

### 5.8 Details of gender sensitization programme

Sr. No.	Programme	Theme	participated	Conducted By	Date of the event	Remarks
1	Talk	Women Rights	All Students and Faculties	WDC	06.08.2007	ADV Jai Vaidya
2	Debate	Women's Reservation at parliament	All Students	PAS	11.09.2007	
3	Street Play	Gender Discrimination	NSS students	NSS	04.12.2007	
4	Ad Creation	Role of Women in every household	All Students	SAVES	10.01.2008	
5	Workshop	Investment opportunities for women; Scheme of Bank, Insurance and Post Office for Women's	All girls students and Faculties	WDC	10.03.2008	

# 5.9 Students Activities

5.9.1	No. of students participated in Sports, Games and other events							
	State/ University level	105	National level	-	International level			
	No. of students participated in cultural events							
	State/ University level	14	National level	Nil	International level	Nil		
5.9.2	No. of medals /awards w	on by stu	adents in Sports, C	Sames	and other events			
Sports	State/ University level	01	National level	-	International level	-		
Cultural	: State/ University level	-	National level	-	International level	-		

### 5.10 Scholarships and Financial Support

	Number of students	Amount
Financial support from institution		
Financial support from government	B.COM & M.COM - 240	605216/-
		425750/-
	BMS- 50	
	BBI - 1	14440/-
Financial support from other sources		
Number of students who received International/ National recognitions		

5.11	Student	organised /	initiatives
J.11	Student	organisca /	IIII tiati v Cb

· ·		Ī			
Fairs : State/ University level	01	National level	-	International level	-
Exhibition: State/ University level	02	National level	-	International level	-
5.12 No. of social initiatives under	taken by	the students	26		

5.13 Major grievances of students (if any) redressed: No major grievances were reported

### Criterion - VI

### 6. Governance, Leadership and Management

6.1 State the Vision and Mission of the institution

<u>Mission</u>: - To impart not merely Commerce or Economics education but full education i.e. educate the whole man.

### Vision: -

To continue to excel, provide learning through multifaceted curricular and extracurricular activities and to kindle light of wisdom and humanity so that our students emerge as complete human beings and take the society towards new horizons of glorious future.

Motto: Labour Omnia Vincit

6.2 Does the Institution has a management Information System

Yes, (Refer Annexure iii)

- 6.3 Quality improvement strategies adopted by the institution for each of the following:
  - 6.3.1 Curriculum Development
  - ✓ Faculties from various departments participate in syllabus revision workshops organised by University of Mumbai and give their suggestions to upgrade the syllabus as per the needs of the industry.
  - 6.3.2 Teaching and Learning
  - 1. E-learning sources were provided to the students as well as to the staff.
  - 2. Laptops were provided to Head of the departments
  - 3. Few Classrooms are well equipped with LCD projectors, screens, computers and mikes, caller mikes.
  - 4. Students are encouraged to give power point presentation, oral presentations, as a part of Internal Assessment.

#### 6.3.3 Examination and Evaluation

Exams are conducted on behalf of Mumbai University. College internally conducts First Year and Second Year Exams. Third Year and M.Com. Exams are conducted by University of Mumbai.

- 1. Examination of F.Y.B.Com, & S.Y.B.Com, was divided in to first term Syllabus for 50 Marks & Second term Syllabus for 50 Marks.
- 2. Subject like foundation course was having project of 20 Marks.
- 3. Business communication, Mathematical & Statistical techniques have tutorials of 10 Marks each.
- 4. ATKT Exam. Conducted of 100 Marks for failure student in October & March every year.
- 5. T.Y.B.Com & M. Com I & II Exam. are of 100 Marks each conducted in March/April every year.
- 6. Examination of BBI and BMS, was divided in two semesters of 100 Marks (60 Marks for Theory + 40 Marks for Internal).
- 7. Centralised assessment programme is adopted for paper assessment.
- 8. Masking of answer sheets is done and code numbers are given to them. Coding method is adopted to ensure confidentiality of exam papers.
- Moderation and Revaluation of answer book is done, Photocopy of assessed answer sheet is given to students who applies for it and asks for its revaluation if desired.
- 10. Moderation of answer papers is done by outside faculty.

#### 6.3.4 Research and Development

- 1) Research cell of the college encourages professors to participate in various conferences, seminars and also helps them to prepare and publish research papers in various reputed journals.
- 2) The cell had organised One day workshop on "How to write Research paper".
- 3) A separate research cubicle is provided in the college library to undertake research activities.

#### 6.3.5 Library, ICT and physical infrastructure / instrumentation

- 1) Library provides Book bank facility, Separate reference book section, Thesis section which helps students as well as the professor.
- 2) Library also subscribes various academic journals, magazines, newsletters, University corrigendum which helps the teaching staff.
- 3) Various academic related CD's are also available in the college library.
- 4) Renovation of college classrooms, toilets was done.
- 5) New water coolers along with purifiers were installed on first floor and Second Floor of the college.

### 6.3.6 Human Resource Management

Professors attended Orientation and Refresher courses in their respective subjects organised by UGC Academic Staff College which helped them to enhance their subject knowledge and pedagogical skills. College also conducts various workshops to augment the skills.

### 6.3.7 Faculty and Staff recruitment

- 1. Prof. Radhika Iyer and Prof Anil Chougule; Full time faculty in Commerce and Economics dept. respectively were appointed by Maharashtra Public Service Commission.
- 2. Contract basis and Clock Hour Basis appointment of teaching, non-teaching staff was on the institutional level only for the specific period.

### 6.3.8 Industry Interaction / Collaboration

- 1) Interactive sessions were organised by the college in collaboration with industries and they enlighten knowledge on various issues relating to Industrial sector.
- 2) Industrial Visits are organised by BCOM, BMS and BBI department which gives industrial exposure to students and also highlights them with actual practical application of their curriculum.

### 6.3.9 Admission of Students

- 1. Admission to FYBCOM, FYBMS & FYBBI were strictly done as per the admission rules laid down by University of Mumbai.
- 2. In house admission is done for SY, TY BCOM BMS, BBI. If seats are vacant then a separate merit list is displayed for outside students.

6	1	X	<i>[</i>	Ifare	sche	mec	for
()	4	٧١		пате	SCHE	11168	1()1

Teaching	Provident fund, Group Insurance Scheme(GIS), Govt. Quarters,
	Housing Loan, Computer Loan, Vehicle Loan
Non teaching	Provident fund, Group Insurance Scheme(GIS), Govt. Quarters,
teaching	Housing Loan, Computer Loan, Vehicle Loan
Students	Computer with Internet access, group Insurance

6.5 Total corpus fund generated	Rs. 1591281	3.32/-		
6.6 Whether annual financial audit ha	as been done	Yes	No	

6.7 Whether Academic and Administrative Audit (AAA) has been done?

Audit Type	Ex	ternal	Internal		
	Yes/No	Agency	Yes/No	Authority	
Academic	No		Yes	DHE	
Administrative	No		Yes	DHE	

6.8 Does the University/	Autonomous College decla	re resu	ılts withir	1 30 day	ys?
	For UG Programmes	Yes		No	V
	For PG Programmes	Yes		No	V
6.9 What efforts are mad	e by the University/ Autono	mous	College f	for Exa	mination Reforms?

NA	
	24

6.10 What efforts are made by the University to promote autonomy in the affiliated/constituent colleges?

NA
----

### 6.11 Activities and support from the Alumni Association

- 1) The meeting of the Alumni Association was held on 11<sup>th</sup> September 2007. They came up with constructive ideas and suggestion as to how to improve student's skills and they highlighted how apart from academics, various skills are the need of the hour to sustain in the competitive business world.
- 2) They also suggested students to undertake various courses to enhance their knowledge and skills in addition to regular bachelor courses.

### 6.12 Activities and support from the Parent – Teacher Association

Parent Teacher meet is organised by PTA every year during the commencement of the academic year in which details about rules regulations of the college, faculties and syllabi is discussed.

Parents also participate in the orientation programme organised by FYBCOM, FYBMS, FYBBI admission committee

Parents are invited during the inter collegiate event and they also render required support for such event.

Parents are also kept informed about the attendance, performance of their children in the PTA meeting after the end of every term.

### 6.13 Development programmes for support staff

- 1) 3 non teaching staff were sent for training programme related to scholarship, computer literacy.
- Sydenham computer centre had organised one day hands on training for non teaching staff on internet and various software which were used in routine activites.

### 6.14 Initiatives taken by the institution to make the campus eco-friendly

- 1. Rain Water harvesting seminar was organised by NSS unit of the college.
- 2. Sapling distribution was organised by nature club.
- 3. Tree plantation was organised by NSS unit in the nearby vicinity.
- 4. Plastic cups were replaced by steel glass and earthen pots in the college canteen.
- 5. One day in the college was observed as "SAY NO TO LIFT AND SAY NO TO VEHICLE".

### **Criterion - VII**

### 7. Innovations and Best Practices

- 7.1 Innovations introduced during this academic year which have created a positive impact on the functioning of the institution. Give details.
  - 1. Group Sms was introduced which helped the office staff to contact students and send them information to them easily.
  - 2. Library informs the staff about the latest reference book and magazines to staff via email ids.
  - 3. Help desk during the admission process is set up which is managed by students of the college during admission process.
  - 4. CCTV's were installed in the college campus.
- 7.2 Provide the Action Taken Report (ATR) based on the plan of action decided upon at the beginning of the year

Refer Annexure iv

7.3 Give two Best Practices of the institution (please see the format in the NAAC Self-study Manuals)

Please refer the Annexure v.

- 7.4 Contribution to environmental awareness / protection
  - 1. Energy conservation drive was organised by NSS students and suggested methods to conserve energy to nearby residential areas.
  - 2. More trees were planted in the college campus.
  - 3. Women development cell had organised one hour lecture on eco friendly disposal of sanitary napkins.
  - 4. Smoking is strictly prohibited in college campus.
  - 5. Dried leaves are used as manure.

### 7.5 Whether environmental audit was conducted?

No

### 7.6 Any other relevant information the institution wishes to add. (for example SWOT Analysis)

### STRENGTHS:

- 1) Office automation
- 2) Wide range of optional subjects
- 3) Strong alumni

### **WEAKNESS:**

- 1) Bureaucracy
- 2) Frequent transfers
- 3) Contractual appointment

### **OPPORTUNITIES:**

- 1) Faculty Exchange Programme
- 2) Student from diverse background
- 3) Strong PTA

### THREATS:

- 1) Changing student preferences
- 2) Constant amendment in exam rules and policies by University.

### 8. Plans of institution for next year

- 1. To prepare academic calendar at the commencement of the academic year.
- 2. To organise more conferences, seminars and workshops in the college.
- 3. To stimulate teaching learning process by encouraging teachers to use latest teaching methods like group discussions, brainstorming, role play, audio visual aids, field visits etc.
- 4. To arrange remedial classes as well extra classes for weak performing students
- 5. To keep parents updated about their teens performance on regular basis via sms's
- 6. To fortify the research environment in the college by encouraging staff to apply for Major Research , Minor Research Project as well as encourage them to register for PHD.
- 7. To provide more infrastructure which will be beneficial to the students as well as the staff.
- 8. To set up Girls forum in the college to address the grievances of the girl students .
- 9. To adopt GO-GREEN practice to make college campus as well as the vicinity more eco friendly.

Name: Dr. Riteshkumar Singhal Name: Dr. Annasaheb Khemnar

Signature of the Coordinator, IQAC Signature of the Chairperson, IQAC

### ANNEXURE i – FOR ACADEMIC YEAR 2007-08

2007 - 2008

# SYDENHAM COLLEGE

# OF COMMERCE & ECONOMICS,

'B' ROAD, CHURCHGATE, MUMBAI-400020

# **ACADEMIC CALENDAR**

(Tentative dates and plans of academic activities)

# FIRST TERM

Sr	Activity	Date
No.		
1	First Term begins	11 <sup>th</sup> June, 2007
2	F.Y.B.Com admissions begins	12 <sup>th</sup> June, 2007
3	Lectures begins	13 <sup>th</sup> June, 2007
4	First Memorial Lecture	25 <sup>th</sup> July, 2007
5	Performing Arts Society - serenade	30 <sup>th</sup> July, 2007
6	Friendship Day celebration	4 <sup>th</sup> August, 2007
7	Independence Day celebration	15 <sup>th</sup> August, 2007
8	Blood donation – NSS	17 <sup>th</sup> August, 2007
9	Teacher's Day celebration	05 <sup>th</sup> September, 2007
10	Jallosh (Inter-collegiate competition)	11 <sup>th</sup> - 12 <sup>th</sup> September, 2007
11	Celebration of Hindi Day	14 <sup>th</sup> September, 2007
12	Second Memorial Lecture	15 <sup>th</sup> September, 2007
13	First Term examination	17 <sup>th</sup> September, 2007 to 4 <sup>th</sup> October, 2007
14	Centralized Assessment Programme	1 <sup>st</sup> October, 2007
15	Third Memorial Lecture	15 <sup>th</sup> October, 2007
16	College Foundation Day celebration	22 <sup>nd</sup> October, 2007
17	Staff Council meeting (First term end)	3 <sup>rd</sup> November, 2007
18	Diwali Vacation	4 <sup>th</sup> November to 25 <sup>th</sup> November, 2007

# **SECOND TERM**

Sr	Activity	Date
No.		
1	Second Term begins	26 <sup>th</sup> November, 2007
2	Gym week activity	5 <sup>th</sup> December – 7 <sup>th</sup> December, 2007
3	Brouhaha (Intercollegiate Festival)	10 <sup>th</sup> December – 14 <sup>th</sup> December, 2007
4	Athletics Meet	17 <sup>th</sup> December – 18 <sup>th</sup> December, 2007
5	Cultural Activity (Rose day, Traditional day)	19 <sup>th</sup> December – 21 <sup>st</sup> December, 2007
6	Winter Break	25 <sup>th</sup> December,2007 to 1 <sup>st</sup> January, 2008
7	College Reopens	2 <sup>nd</sup> January, 2008
8	N.S.S. annual rural camp	9 <sup>th</sup> January,2008 to 18 <sup>th</sup> January, 2008
9	Republic Day celebration	26 <sup>th</sup> January, 2008
10	Annual Day	14 <sup>th</sup> February 2008
11	Marathi Bhasha Divas	27 <sup>th</sup> February, 2008
12	Second Term Examination	18 <sup>th</sup> March – 04 <sup>th</sup> April, 2008
13	CAP begins	19 <sup>th</sup> March, 2008
14	University Examination begins	7 <sup>th</sup> April, 2008
15	Last date of paper assessment	12 <sup>th</sup> April, 2008
16	Preparation of Result	15 <sup>th</sup> April- 24 <sup>th</sup> April, 2008
17	Exam result declaration	25 <sup>th</sup> April, 2008
18	Admission for next academic year	26 <sup>th</sup> April- 29 <sup>th</sup> April, 2008
19	Staff Council meeting (Second term end)	30 <sup>th</sup> April, 2008
20	Summer vacation begins	1 <sup>st</sup> May, 2008

### **Academic Calendar Committee**

### Annexure ii :- Feedback analysis

### Feedback Analysis Report

### Academic year- 2007-08

Feedback of students for the academic year 2007-08 was taken randomly to get appraisal of teachers based on following criteria/Parameters:

- 1. Subject knowledge
- 2. Punctuality
- 3. Presentation and compilation skill
- 4. Interaction with students
- 5. Creativity

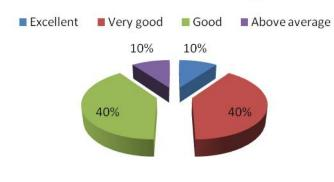
The students have evaluated said parameters (teaching faculty of our college) by considering four ratings these are: **Excellent, Very good, Good, and Above average.** 

After the analysis of feedback it is found that:

### F.Y.B. Com.

Teachers Belongs to	% of
/ category	Teachers
Excellent	10
Very good	40
Good	40
Above average	10
Total	100

# % of Teachers Belongs to



### S.Y.B.Com.

Teachers Belongs to	% of
/ category	Teachers
Excellent	30
Very good	40
Good	20
Above average	10
Total	100

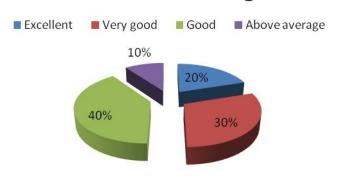
# % of Teachers Belongs to



### T.Y.B.Com.

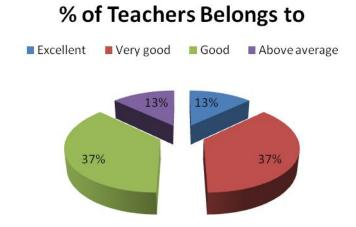
Teachers Belongs	% of
to / category	Teachers
Excellent	20
Very good	30
Good	40
Above average	10
Total	100

# % of Teachers Belongs to



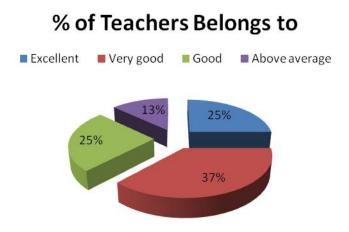
### M.Com. Part -I

Teachers Belongs to /	% of
category	Teachers
Excellent	13
Very good	37
Good	37
Above average	13
Total	100



### M.Com. Part -II

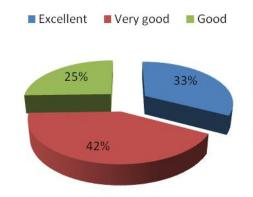
Teachers Belongs to	% of
/ category	Teachers
Excellent	25
Very good	37
Good	25
Above average	13
Total	100



### F.Y.B.M.S.

Teachers Belongs to / category	% of Teachers
Excellent	33
Very good	42
Good	25
Total	100

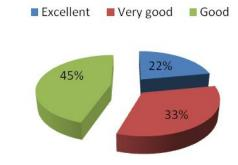
# % of Teachers Belongs to



### S.Y.B.M.S.

% of Teachers
22
33
45
100

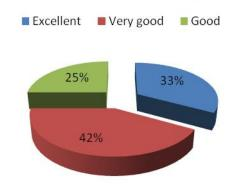
# % of Teachers Belongs to



### T.Y.B.M.S.

Teachers Belongs to / category	% of Teachers
Excellent	25
Very good	42
Good	33
Total	100

# % of Teachers Belongs to



### F.Y.B.B.I.

Teachers Belongs to	% of
/ category	Teachers
Excellent	33
Very good	22
Good	45
Total	100

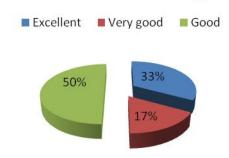
# % of Teachers Belongs to



### S.Y.B.B.I.

Teachers Belongs	% of
to / category	Teachers
Excellent	33
Very good	17
Good	50
Total	100

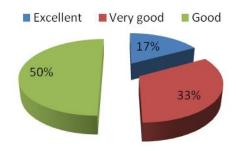




### T.Y.B.B.I.

Teachers Belongs to / category	% of Teachers
Excellent	17
Very good	33
Good	50
Total	100

# % of Teachers Belongs to



The report of students' feedback analysis of the academic year 2007-08 was submitted to the Principal. The Principal has communicated the results of feedback committee to individual staff members and counselled staff members to overcome individual shortcomings. He also gave an impetus to quality learning and teaching.

Feedback committee

**Principal** 

# Annexure iii:-

<u>MIS</u>

# FOR BACHELOR'S OF MANAGEMENT STUDIES (BMS)

	List of the			No. of Teachers Working			
YEAR	course recognize d by the Universit	Degree	No. of Divisions	Aided / Unaided	Male	Female	Total
2007-08	F.Y.BMS	Degree	1	Unaided	10	3	13
2007-08	S.Y.BMS	Degree	1	Unaided	8	3	11
2007-08	T.Y.BMS	Degree	1	Unaided	11	3	14

YEAR	Student Capacity	Students Enrolled
F.Y.BMS	60	61
S.Y. BMS	60	56
T.Y. BMS	60	49

# <u>MIS</u>

# Annexure iii -

# FOR ACADEMIC YEAR 2007-08

# FOR BCom (BANKING & INSURANCE)

	List of the				No. of Teachers Working			
YEAR	course recognize d by the Universit y	Degree	No. of Divisions	Aided / Unaided	Male	Female	Total	
2007-08	F.Y.BBI	Degree	1	Unaided	5	2	7	
2007-08	S.Y.BBI	Degree	1	Unaided	4	3	7	
2007-08	T.Y.BBI	Degree	1	Unaided	6	-	6	

YEAR	Student Capacity	Students Enrolled
F.Y.BBI	60	57
S.Y.BBI	60	54
T.Y.BBI	60	59

### Annexure iii -

### **MIS**

# FOR ACADEMIC YEAR 2007-08

# FOR BACHELOR'S OF COMMERCE (B.Com) & MASTER'S OF COMMERCE (M.Com)

Sr. No	List of the course recognized by the University	Degree	No. of Divisions	Aided / Unaided	No. of Teachers Working		
1	F.Y.B.COM	Degree	5	Aided			21(Full
2	S.Y.B.COM	Degree	5	Aided	14	07	Time &
3	T.Y.B.COM	Degree	5	Aided	17		Part
							Time)
4	M.COM-I (MORN)	Master's	2	Aided			06(Full
5	M.COM-I (MORN)	Master's	2	Aided	4	2	Time &
	·				4	4	Part
							Time)
6	M.COM-I (EVNG)	Master's	2	Unaided	6	2	08
7	M.COM-I (EVNG)	Master's	2	Unaided	O		(CHB)

YEAR	Student Capacity	Students Enrolled
F.Y.B.Com	600	595
S.Y.B.Com	600	531
T.Y.B.Com	600	600
M.Com I	240	240
M.Com II	240	172

### Annexure iv

### Action Taken Report:

- Action Plan report to renovate and air conditioning of the auditorium given by Public Works Department to the college.
- Renovation and painting of the classrooms were completed.
- Renovation of wash rooms for girls and boys.
- Many professors presented their papers in conference and seminars.
- Computers, Photo-copying machines, scanners, new modem's, interactive star boards, white boards were purchased.
- Organised guest lecture's for TYBCOM students on examination paper pattern and revision lectures were organised for weaker students.

### Annexure v:-

# **Best practices**

Ideas adopted by college to encourage best practices are as follows:

- Arranging series of guest lectures on all subjects of TYBCOM.
- The students run a society known as POOR STUDENTS EDUCATIONA RELIEF FUND (PSERF). This society provides text books to the financially needy students in college.
- Reading rooms are provided to outside student who pursue CA, CS, ICWA during evening hours.
- Co-operative stores of the college provides textbooks, notebooks, journals, stationery at discounted rate to the students. It also provides Xerox facility and lamination facility within the college campus.
- ∼ Professor appointment is done through Public Service Commission of Maharashtra State.